GREECE and EUROPE

- Lotte Cloostermans
- Zsofia Zambo
- Charikleia Siozou



Which of the following do you think is the most positive result of the E.U?

	The free movement of people, goods and services within the EU			Peace among the Member States of the EU			The euro			
	EB78 Aut. 2012	EB79 Sp. 2013	Diff. 2013- 2012	EB78 Aut. 2012	EB79 Sp. 2013	Diff. 2013- 2012	EB78 Aut. 2012	EB79 Sp. 2013	Diff. 2013- 2012	
EU27	52%	56%	+4	50%	53%	+3	25%	24%	-1	
EURO AREA	52%	56%	+3	50%	53%	+3	32%	31%	-1	
NON-EURO AREA	52%	58%	+6	49%	53%	+4	11%	12%	+1	
PT	38%	57%	+19	25%	40%	+15	18%	25%	+7	
PL	57%	70%	+13	49%	52%	+3	15%	15%	=	
RO	61%	72%	+11	49%	61%	+12	22%	31%	+9	
MT	42%	52%	+10	45%	45%	=	23%	23%	=	
BE	42%	51%	+9	43%	56%	+13	45%	51%	+6	
ES	45%	54%	+9	35%	38%	+3	25%	19%	-6	
EL	52%	58%	+6	51%	56%	+5	18%	22%	+4	

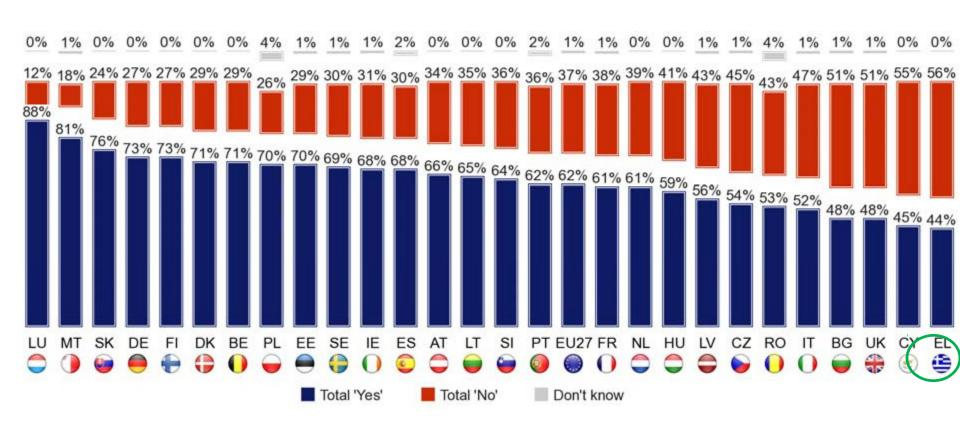
About which rights of the EU would you like to know more?

Working in another EU country	Receiving medical assistance in another EU country	Living in another EU country	Benetiπing from a consular protection of any EU country when you are outside the EU and your own country is not represented there	Studying in another EU country	Buying goods in another EU country	Buying services in another EU country	Voting in elections in another EU country
-------------------------------------	--	------------------------------------	---	--------------------------------------	--	--	---



		EL	47%	28%	47%	12%	18%	11%	12%	5%
--	--	----	-----	-----	-----	-----	-----	-----	-----	----

Do you feel a European citizen?



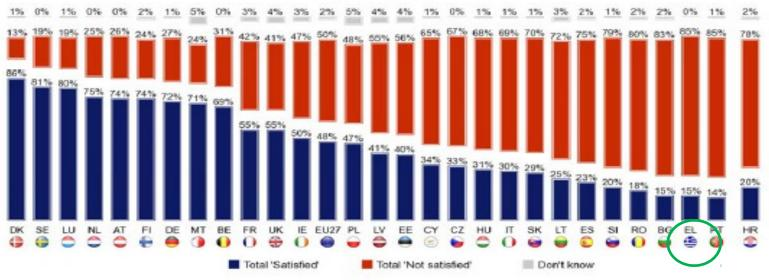
Age

Age Age	
15-24	
25-39	
40-54	
55 +	

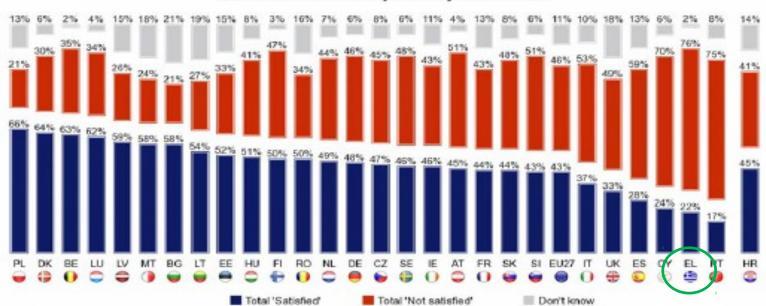
61%
49%
41%
35%

Satisfaction with democracy

QAZ1a. On the whole, are you very satisfied, fairly satisfied, not very satisfied or not at all satisfied with the way democracy works in (OUR COUNTRY)?



QA21b. And how about the way democracy works in the EU?



Don't know

Total 'Satisfied'

Optimism index

		Better - Worse EB78 Aut 2012	Better - Worse EB79 Sp.2013	Diff. Sp.2013 - Aut.2012
	EU27	+3	+7	+4
	SK	-13	+5	+18
		+7	+24	+17
	EL	< <u>-48</u>	-35	+13
	MT	+15	+27	+12
	LT	+10	+21	+11
	CZ	-16	-6	+10
	PT	-38	-28	+10
	NL	+4	+13	+9
	BE	-1	+7	+8
	IE	-5	+3	+8
	HU	-17	-9	+8
(40)	ES	-2	+5	+7
	FR	+10	+16	+6
	FI	+21	+27	+6
	DE	+5	+10	+5
	LV	+25	+30	+5
	IT	-4	=	+4
	CY	-35	-31	+4
	PL	-5	- 1	+4
		+21	+24	+3
	SE	+38	+41	+3
#0600000000000000000000000000000000000	AT	+7	+9	+2
	DK	+29	+30	+1
$\overline{}$	SI	-8	-8	=
	BG	-3	-5	-2
	UK	+25	+23	-2
	RO	+11	+4	-7

Two most important issues in the E.U

QAB, What do you think are the two most important issues facing the EU at the moment? [IIIAX, 2 ANSWERS]

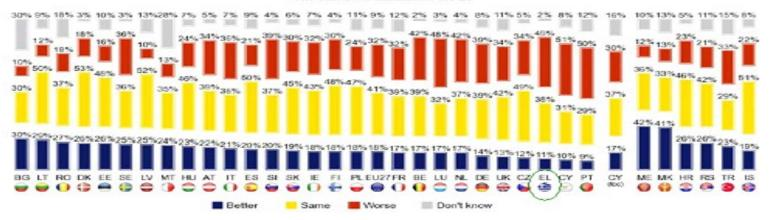
		Economic situation	Un- employment	The state of Member States public finances	Rising prices? inflation	Immigration	Crime	Terotem	EUs influence in the world	Tissation	Pensions	The anxironment	Energy supply	Climate change
	EU27	49%	3.8%	30%	13%	10%	7%	7%	TWL	6%	3%	3%	3%	296
	EURO AREA	49%	42%	33%	14%	9%	7%	67%	6%	7%	3%	3%	3%	3%
	NON-EURO AREA	49%	30%	25%	12%	14%	8%	996	T%	4%	2%	4%	436	576
	BE	42%	35%	30%	12%	16%	12%	9%	8%	6%	6%	4%	3%	4%
	86	50%	35%	1476	956	20%	8%	10%	096	196	1%	3%	3%	476
	CZ	45%	27%	36%	10%	12%	10%	13%	896	396	5%	5%	3%	396
0	DK	65%	58%	23%	3%	8%	8%	696	5%	-0196	-0%	7%	3%	996
0	DE	42%	3.686	49%	13%	996	9%	7%	5%	.396	.3%	3%	4%	5%
0	EE	45%	22%	34%	13%	1676	976	97%	676	67%	3%	4%	476	276
\mathbf{O}	IE	50%	50%	24%	17%	7%	67%	494	TNL	1276	198	3%	2%	396
8	EL.	55%	43%	34%	7%	10%	9%	6%	10%	8%	1%	3%	2%	096
0	E3	50%	44%	29%	9%	096	2%	2%	096	7%	3%	196	2%	196
0	FR:	50%	4386	23%	14%	13%	7%	11%	796	296	4%	6%	4%	4%
\mathbf{O}	П	47%	47%	18%	21%	7%	7%	5%	5%	1896	4%	2%	796	4.96
(3)	CY	59%	01%	35%	4%	896	10%	2%	496	0%	1196	196	796	7.96
0	LV	42%	24%	32%	996	17%	6%	11%	5%	5%	2%	3%	2%	3%6
	LT	41%	28%	26%	16%	13%	11%	8%	4%	9%	2%	2%	5%	4%
	LD	34%	52%	3276	14%	1176	10%	77%	176	2776	3%	2%	376	476
	HU	48%	28%	4.4%	12%	7%	D7%	57%	994	2004	3%	2%	996	6964
0	MT	53%	28%	34%	5%	16%	676	7%	5%	3%	2%	7%	0.96	3%
\$	AT	49%	3.2%	49%	15%	10%	10%	.5%	0%	0%	396	0%	436	696
	NL.	67%	4.496	43%	5%	4%	6%	394	096	294	196	2%	3%	2%
	PL.	43%	34%	23%	18%	8%	5%	11%	4%	4%	2%	2%	296	2%
0	PT	50%	5.156	3.1%	12%	2%	25%	27%	476	67%	3%	0%	156	076
•	RO	487%	26%	99%	15%	12%	1-496	12%	996	594	51%	5%	2796	476
	81	53%	35%	42%	7%	67%	12%	4%	T%	7%	1%	3%	2%	3%
	SK	01%	3686	39%	15%	596	8%	8%	9%	59%	3%	3%	2%	476
0	FI	45%	3.686	44%	8%	7%	11%	7%	11%	496	2%	6%	4%	996
	SE	64%	46%	28%	2%	8%	5%	4%	4%	196	1%	16%	6%	14%
-	UK	44%	25%	34%	10%	19%	676	7%	10%	27%	1756	4%	576	576
3	HR	51%	46%	29%	10%	5%	14%	7%	7%	2%	2%	2%	2%	4%

Highest percentage per country	Lowest percentage per country
Highest percentage per item	Lowest percentage per item

Economic situation and Unemployment

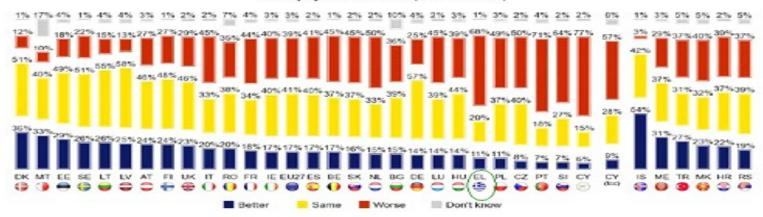
QA4a.6. What are your expectations for the next twelve months: will the next twelve months be better, worse or the same, when it comes to...?

The economic situation in the EU



QA4a.4. What are your expectations for the next twelve months: will the next twelve months be better, worse or the same, when it comes to...?

The employment situation in (OUR COUNTRY)



Nationalistic party


Xrusi Avgi(Golden Dawn)



Xrusi Avgi(Golden Dawn)

- Social and Nationalistic party since mid 90's
- Latest elections in 2012 → 7%
- Against: Mnimonium, Immigrants, Homosexuals
- Members get trained, attack against immigrants

 International Relations : National Alliance, Freies Netz Sued. • Latest scandal: Murder of Pavlos Fissas(34) by George Rupakia (42) on 17 of Semptember 2013.



Xrusi Avgi and Europe

- Belief: State Independence, Nationalism, Supperiority, Supperior race, cultural supperiority of Greek nation and white race
- Against: Multicultural, Globalization



THANK YOU FOR YOUR ATTENTION!

ΕΥΧΑΡΙΣΤΟΥΜΕ ΓΙΑΤΗΝ ΠΡΟΣΟΧΗ ΣΑΣ!

