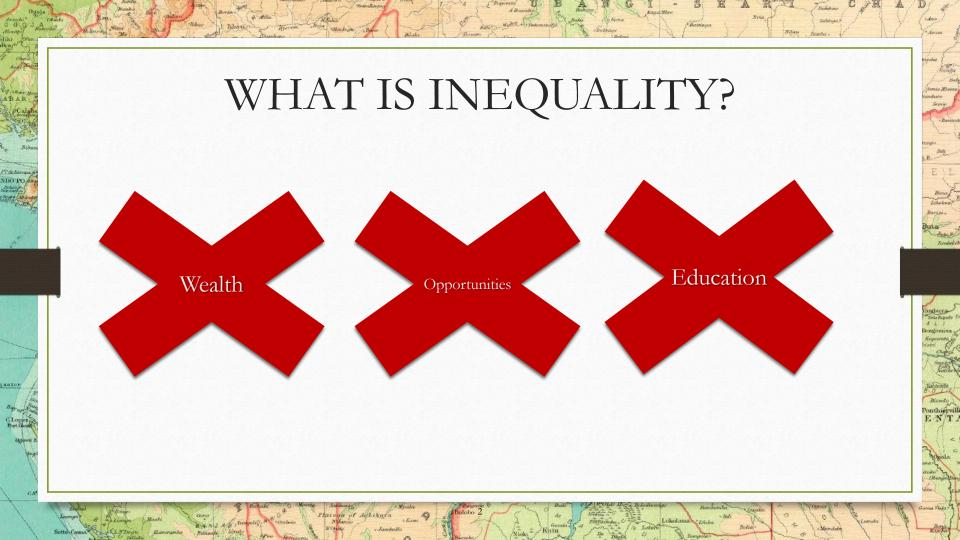
INEQUALITY

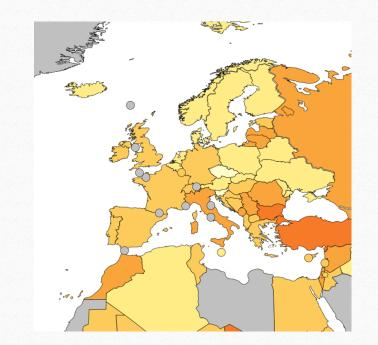
Louis Robinson Luis Gutiérrez

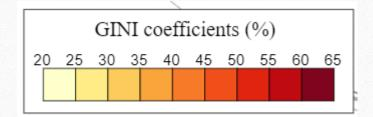


INDEX

- 1. GINI AND INEQUALITY INDEX
- 2. ECONOMIC WEALTH ACROSS THE EU
- 3. GERMANY & GREECE
- 4. EDUCATION INEQUALITY
- 5. RECOMENDATIONS TO RESOLVE INEQUALITY

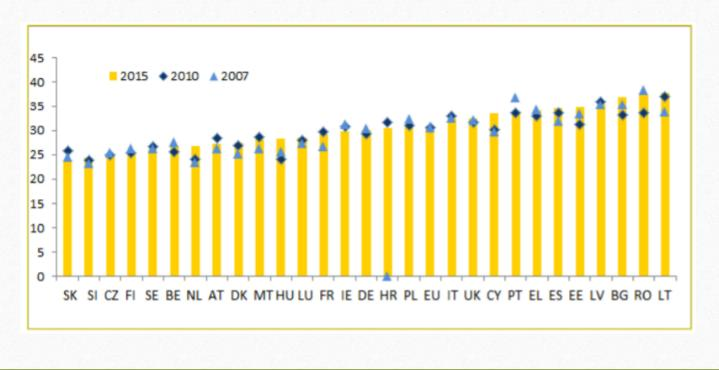
GINI AND INEQUALITY INDEX






pique da Caprironae

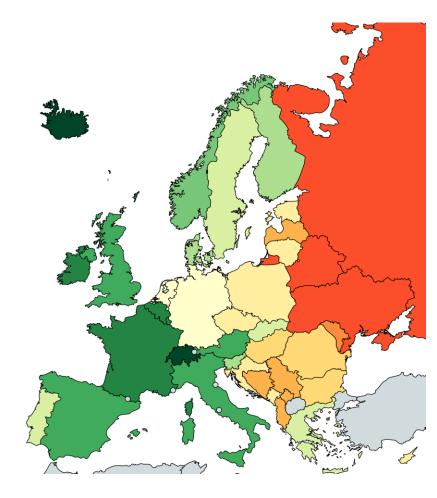
GINI AND INEQUALITY INDEX



framinne da Cape

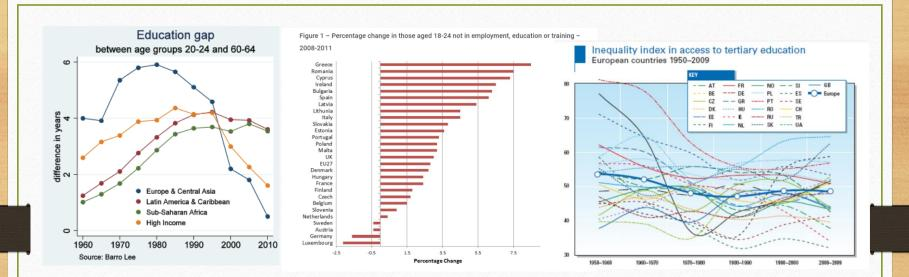
ECONOMIC WEALTH ACROSS EUROPE





CASE STUDY: COMPARISON BETWEEN GERMANY AND GREECE

CRITERIA	GERMANY	GRECE
GROSS DOMESTIC PRODUCT	€3,332.23bn (2020)	€189.26bn (2020)
AVG INCOME PER YEAR	53 745 US\$ (2020)	16 975 US\$ (2020)
MINIMUM WAGE	€9.35 per hour (2020)	€4.23 per hour (2013)
INDEX OF HUMAN DEVELOPMENT	0.947 (2019)	0.888 (2019)
HUMAN DEVELOPMENT INDEX RANKING	6th	32nd



EDUCATION INEQUALITY

OUR RECOMMENDATIONS TO RESOLVE INEQUALITY

Recommendations

- Invest more into Access to Tertiary Education
- Increase Minimum Wage
- More Support for Low-Income Families
- Finance public services in the European Union in a fair way, for example through more progressive taxation
- National Living Wage

Consequences of Recommendations

- Can increase the debt of a country if a larger amount of money is being invested
- Minimum Wage increase means that inflation will occur

Thanks For Listening

